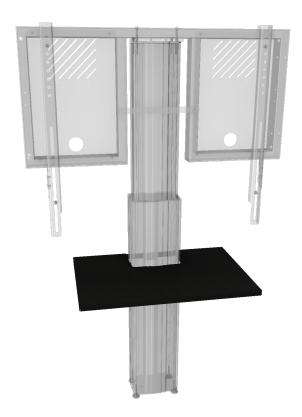
FRONT SHELF FOR LIGHT SYSTEM

CONNECTS TO CENTRAL ALUMINUM COLUMN



PRODUCT

Sturdy front shelf can be connected to the central column.

FEATURES

- > Compatible with LIGHT (RLI... and CCELWAF) series
- > Front shelf connects to the central column
- > Steel 2mm
- > Powder coated in black, RAL 9005
- > Assembly material included
- > Carries up to 10 kg





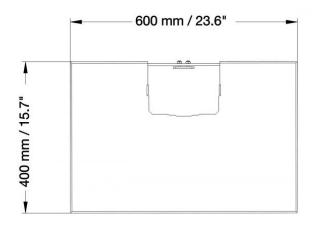
CONEN

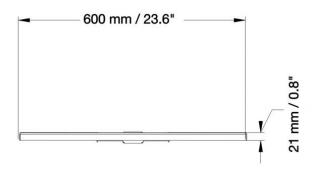
CONEN is not responsible for printing errors. CONEN reserves the right to change or modify pricing and product specifications with or without prior notification. Illustrations may not be exactly as shown. No parts may be reproduced by any means without prior authorization of CONEN. All rights reserved 2024. 03/12/2024 Page 1/2

Item number	FSH-SMLI	
Load capacity	10 kg	22 lbs
Width / Height / Depth	600 mm / 21 mm / 400 mm	23.6" / 0.8" / 15.7"
Weight	3,8 kg	8.4 lbs
Packages	Package dimensions WxHxD	Package weight
FSH-SMLI	630 x 60 x 430 mm / 24.8 x 2.4 x 16.9"	4,3 kg / 9.5 lbs

DIMENSIONS

in mm / inch





MANUFACTURER:

CONEN Produkte GmbH Conenstr. 4 54497 Morbach-Gonzerath

Germany

+49 (0) 6533 75-600 Fax: E-Mail:

Phone:

info@conenmounts.com

www.conenmounts.com

+49 (0) 6533 75-100



CONEN is not responsible for printing errors. CONEN reserves the right to change or modify pricing and product specifications with or without prior notification. Illustrations may not be exactly as shown. No parts may be reproduced by any means without prior authorization of CONEN. All rights reserved 2024.